Leeds Club Dance 29th January 2022

1 BANNOCKS AND BROSE J32 · 3/4L

Anna Campbell Holden: Birmingham Book 2004 - Twenty Scottish Country Dances (Compilation of 1973 and 1986) · Crib: MiniCribs · Diagram: Keith Rose's Diagrams

2 | 1

T_R

1

 $\mathbf{T}_{L1\frac{1}{4}}$

John Laurie, 1972, RSCDS Leaflet

2 1

FRASER'S FAVOURITE

Ø

| 1-8 9-16 | 1s dance 1/2 Fig of 8 round 2s, 1s+2s dance 1/2 R&L 1s+3s dance 1/2 R&L, 2s+3s+1s turn RH 1.1/2 times end with 3s+1s in centre facing up |
|-------------|--|
| 17-24 | 3s+1s dance Allemande |
| 25-32 | 2s+1s+3s circle 6H round & back |

| BANNOC | KS AND | BROSE | | | 8x32 J |
|---------------------|----------------|-------|------------------------------|-----|--------------------|
| шţ | 1x 2 | 13 | 2x 3x 1x | 3 1 | 213 |
| | RL | RL | $\mathbf{T}_{R1\frac{1}{2}}$ | Α | 6 |
| ₩ 2 1 ₩' | | | I | | |
| Anna Holden, 12 SCD | Birmingham 197 | 3 | | | 3C/4C longwise set |

2 FRASER'S FAVOURITE R32 · 3/4L

John Laurie: The Leaflet Dances with Music · Crib: E-cribs · Diagram: Keith Rose's Diagrams

- 1- 1M+2W turn RH; 1W+2M turn 1¼ LH to face partners on diagonal
- **9** 1c+2c diag. Reel4, finish (2,1,3)
- 17- 1c set advancing, finish in middle BtoB 1W facing up, 1M down, then set *Crown Triangles« for 6 bars: all set (hands joined), 1c turning ¼ R to face own sides on second step; repeat to own sides, repeat to other couple
- 25- Reels3{6} on the sides, Rsh to 2cnrs | 1c cross.

3 THE CASHMERE SHAWL S32 · 3/4L

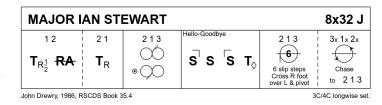
lain Boyd: The Strathtay Album · Crib: E-cribs · Diagram: Keith Rose's Diagrams

- 1- 1c turn RH | cast off 2 (2c+3c up) ; cross LH | cast up
- to 2pl (3c down) (2,1x,3) 9- 1c turn P RH, 1cnr LH ; 2cnr RH, P LH to face 1cnrs
- 17– ¹/₂Reel4 on 1diag and pass Rsh ; ¹/₂Reel4 on 2diag ;
- ending (3x,1x,2x)
- 25- (»Chain«:) Middle couple change places RH with person diag. to R | new middles repeat LH and L ; repeat R, all C cross LH (2,1,3)

4 MAJOR IAN STEWART J32 · 3/4L

John Drewry: RSCDS XXXV 4 · Crib: E-cribs · Diagram: Keith Rose's Diagrams

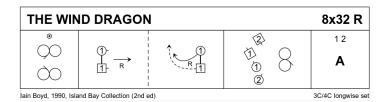
- 1- 1c+2c turn RH ½ into | ½ RHA into ; 2c+1c turn RH, 2c finish facing out (2,1,3)
- 9- Opposing Reels3 on own sides (1c inwards, Rsh to 4cnr) 1c finish facing 1cnr, 2c+3c finish with loops
 17- SetH&G to (2,1,3)
- 25- Circle6 L {3}, cross R foot over L and chase back cclw to (2,1,3)

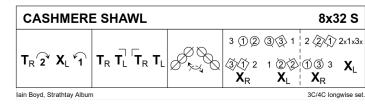


5 THE WIND DRAGON R32 · 3/4L

lain Boyd: Island Bay Collection (2nd edition) · Crib: MiniCribs · Diagram: Keith Rose's Diagrams

| 1-8 | 1s cross down to dance reels of 3 on opposite sides & end 1st place opposite sides |
|-------|---|
| 9-16 | 1s lead down & back crossing to end facing Ladies side (1M behind 1L) |
| 17-24 | 1s dance Tandem reel of 3 across with 2s (RSh to 2L). 1s end in middle at top with 2s stepping in behind them ready for |
| 25-32 | 1s+2s dance Allemande |





S₄

8x32 R

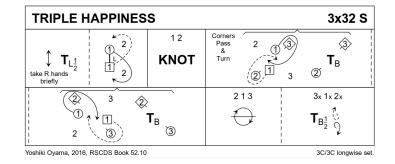
3C/4C longwise set

S

6 **TRIPLE HAPPINESS** S32 · 3/3L

Yoshiki Oyama: RSCDS LII 10 · Crib: E-cribs · Diagram: Keith Rose's Diagrams

- 1c A&R{1+1} taking (or shaking) RH briefly | turn LH 1---1/2 facing down ; cross LH between 2c and cast up to 1pl
- 9--1c+2c The Knot, 1c finish facing 1cnrs (2,1,3)
- Corners Pass and Turn BH (2,1,3) 17--
- All chase clw 1/2 ; turn BH 1/2, face each other | cast R 25-to exchanged places (3,1,2)



3

2-1C change lead at end of reel

2

Ż

1

1

, (3)-

1

7 THE AVIATOR J32 · 3/4L

Carola Fischer: RSCDS LII 9 · Crib: E-cribs · Diagram: Keith Rose's Diagrams

- 1c lead down (2c up), on [4] 1W crosses in front and, 1---1M following, casts up (round any standing M), to finish 1c in 2pl facing 3W
- 9--3W+1c+2M Rsh lead-change diag. Reel3 ; 1M dancing the full reel, while for [13-16] 1W turns 3M LH to finish behind 1M, both on midline facing up
- 2W+1c+3M Rsh lead-change diag. Reel3; 1W 17-dancing the full reel, while for [21-24] 1M turns 3W LH to finish 1c in 2plx, 1W facing out
- 1c dance up (1W Rsh to 2M, 1M Rsh to 2W) | 1c 25-dance Rsh round 2W to 2pl | All set.

8 NONE SO PRETTY R40 · 3/4L

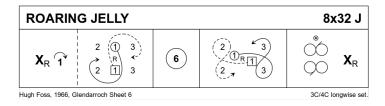
Thomas (19C) Wilson: RSCDS XIX 1 · Crib: E-cribs · Diagram: Keith Rose's Diagrams

- 1– 1c turn RH, cast off (2c up) ; turn 11/4 LH to finish 1W/1M between 2c/3c
- 9_ Set twice in lines across, on [11-12] 1c petronella to opposite sidelines ; 2c+1c+3c set twice (2,1x,3) Reels3 on sidelines (Rsh to 2cnrs), 1c finish BtoB 17-
- between 2c facing opposite side (no loops at the end) 1c+2c Reel4 across, at end 1c meet as 2c curves 25down into
- 33– 1c+2c Allemande (2,1,3)
- **PROGRAMME ITEM Interval** 9

10 **ROARING JELLY** J32 · 3/4L

Hugh Foss: Glendarroch Scottish Dance Sheets · Crib: E-cribs · Diagram: Keith Rose's Diagrams

- 1c cross RH | cast off (2c up) ; cross RH, 1c casts R 1round 3cnr to finish in line across between 2cnr and 3cnr
- 9– Circle6 and back
- 1c change places up/dn RH | Fig8 round 4cnr and 17-1cnr, start Rsh), finish on sideline facing 2cnr
- 25-1c Reels3{6} on opposite sides (Rsh to 2cnr) | cross RH



NONE SO PRETTY 8x40 R 2 12 ₽ **S**2 -3 2-1-3 Ó 1 ∯ S T₀∲ S_2 $\mathbf{T}_{L1\frac{1}{4}}$ Α **T**_R '1 \bigcirc 2 S₂ 3 2-1-3 2 3C/4C longwise set.

THE AVIATOR

1

n

2-

-11-1

2 3 •••

2 1 3 ...

cast up round any mar

3

1C change lead at end of reel

Ø

Carola Fischer, 2011, RSCDS Book 52.9, Tanzen & Tafeln im Kuckucksnest

8x32 J

 T_L (1) 3

213

S

3C/4C longwise set.

2

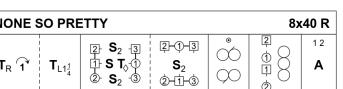
2 ①

2 1

-1)

3-

 \mathbf{T}_{L}



Wilson, 1816, RSCDS Book 19.1

11 **BRATACH BANA** R32 · 3/4L

John Drewry: Thirty Popular Dances, Volume Two · Crib: E-cribs · Diagram: Keith Rose's Diagrams

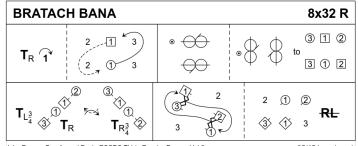
- 1c turn RH | cast off (2c up) ; 1/2 Fig8 to R around 1cnr 1-(to 2,1x,3)
- 1/2Reel3 on sides (Rsh to 2cnr) ; 1/2Reel3 across (Lsh 9_ to 3cnr position), finish on sides (3x,1,2x)
- 1c turn ¾ LH, Turn 1cnr person (3cnr position) RH ; 17_ pass Rsh, turn 2cnr person (4cnr position) 3/4 RH to promhold (cnr on the right)
- 25_ These pairs change places Rsh | drop LH and turn RH 1/2 to sidelines ; half diagonal R&L (1st diagonal direction)

Note: [27-28] was originally 2 PdB in promhold.

12 CHASING THE ECLIPSE S32 · 3/3L

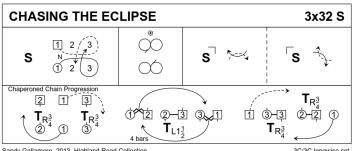
Sandy Gallamore: The Highland Road Collection · Crib: SCDDB Contributed Cribs & Diagrams · Diagram: Keith Rose's Diagrams

- 1-8 1C set, dance NH down the center + cast up to 2pl & cross to face 1crnr. Reel 3 on sides - 1C pass 1crnr Rsh to begin. 9-16
- 17-24 1C+1crnr set, 1C spiral Rsh rnd ptnr to face 2crnr;
- 1C+2crnr set, 1C spiral Rsh to face out 2pl own side.
- All dance Chaperoned Chain Progression. End 3 1 2. 25-32



John Drewry, Bon Accord Book, RSCDS Thirty Popular Dances Vol 2

3C/4C longwise set.



Sandy Gallamore, 2013, Highland Road Collection

3C/3C longwise set.

13 FATHER CONNELLY'S JIG J64 · 4/4L

John Drewry: The Donside Book · Crib: E-cribs · Diagram: Keith Rose's Diagrams

- 1c+2c Set&Rotate (All set | petronella clw one place ; 1change places RH with P | chase one place clw) (2,1,3,4)
- 1/2 diagonal R&L with 1cnrs (W up, M down) while{4} 9the 2cnrs (2M+3W) set & cross RH, all cnrs face out ; 1/2 Reels3 on the sides, 1c Rsh to 2cnr pos. (no loops at the end) (2x,1x,3x,4)
- Repeat figure from these positions with 2cnr persons 17-(in 3cnr positions ; M up, W down) (to 2,1,3,4), 2c+3c finishing with loops into
- 25-Reels3 across (Lsh to 1cnr) (2,1,3,4)
- 1c cross down RH between 3c | cast Rsh round new 33-1cnr (4W resp. 3M) ; change places up/dn LH | cast L (3c up) to (2,3,1,4)
- 3c+1c+4c repeat the figures [9-24] above (2,3,1,4) 41-56 57-3c+1c+4c Circle6 and back (optional: 2c join in for
 - Circle8 and back) (1c step down, to 2,3,4,1)

FATHER CONNELLY'S JIG 4x64 J Set & Rotate 312 12 1-1 1-→① SX_R213 (1 (2 \Leftrightarrow 2 1 3 -- SX_R S 2 ←2 2-2 \bigcirc 1 2 \mathbf{X}_{R} 312 312 SX_R^{2 ① ③} 2 3 Ł 3 1 3 4 \bigcirc ` ^{②_①③}SX_R \bigcirc **(**3) 4 3 4 ŘĿ 312 \odot SX_R^{3 1 4} 4 1 3 SX_R314 413 \bigcirc \leftrightarrow [∢] [∢] SX_R 6 or 8 314 \bigcirc \bigcirc SXR RL RL 413 <u>(13</u> John Drewry, 1990, Donside Book 4C/4C longwise set

(note by Drewry: This is really two successive 3c dances of 32 bars, the figures of bars 9-24 being similar.

14 THE BON VIVEUR M64 · 4S

Ian Brockbank: RSCDS LII 11 · Crib: E-cribs · Diagram: Keith Rose's Diagrams

| 1 | Circle8 and back |
|---|------------------|
|---|------------------|

1c+3c Men's Chain 9--17-28 12 bars of Schiehallion reel (4,1,2,3) All Birl or Turn P RH (4,1,2,3) 29-32

| THE BON VIVEUR | | | 2x32 S + 2x32 R | |
|--------------------------------------|-----|-------------------|--|--|
| | 2 2 | Schiehallion Reel | ALL | |
| 8 | | \sim | $\begin{array}{ccc} (4) & (2) \\ (4) & (2) \end{array} \mathbf{T}_{R}$ | |
| | 4 4 | 12 bars | 3Birl | |
| an Brockbank. 2015. RSCDS Book 52.11 | | | 4C/4C square | |

15 THE AMBASSADORS' REEL R32 · 3/4L

Susi Mayr: Vienna Book of Scottish Country Dances · Crib: E-cribs · Diagram: Keith Rose's Diagrams

| 1– | 1c dance between 2c and cast up ; ½ Fig8 down |
|----|--|
| | round 2c, |
| 9– | 1c dance down between 3c (2c up) ; cast up, ½ Fig8 down round 3c (2,1,3) |

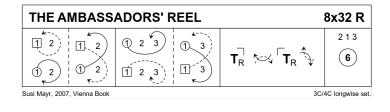
- 1c turn 1cnr RH, pass Rsh, turn 2cnr RH, pass Rsh 17_
- into 25-Circle6 and back (2.1.3)

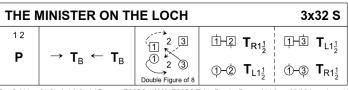
Deviser's Note: 1c can choose handing freely ; the timing is fluid, the barring only an approximation

16 THE MINISTER ON THE LOCH S32 · 3/3L

Roy Goldring: Magazine Dances 2005-2009 · Crib: E-cribs · Diagram: Keith Rose's Diagrams

- 1-1c+2c Poussette
- 1c dance down 2 places, turn BH ; dance up 2 places, 9_ turn BH, open upwards and face out
- 1c+3c DblFig8 round 2c, 1c casting, 3c crossing up to 17begin, 1c finish facing out for
- 25– 1W+2W & 1M+2M turn EH 11/2; 1c+3c repeat (2,3,1)





Roy Goldring, 24 Graded & Social Dances, RSCDS 4/2008, RSCDS Thirty Popular Dances Vol 2 3C/3C longwise set

17 MRS MACPHERSON OF INVERAN R32 · 3/4L

John Drewry: Bon Accord Book of Scottish Country Dances · Crib: E-cribs · Diagram: Keith Rose's Diagrams

- 1c+2c+3c Inveran Reels3 (1c crossing top and 1bottom) 9-
- 1c turn RH 11/2 into 2plx facing out (2c up) ; 1c cast up round 2c and cross down to (2,1,3) 17– G-Chain (2c cross)
- 25– Circle6 and back (2,1,3)

| | VERAN | | 8x32 R |
|---|-------|-------|------------|
| $\mathbf{T}_{R1\frac{1}{2}}$ to 2 1x | 21 | CHAIN | 2 1 3 6 |

5 couples, 2C start on bar 17

145

 \bigcirc

• ())

s 🔀

13

S

&

LINK

FAREWELL TO BALFOUR ROAD

12

S

&

LINK

Andrew Buxton, 2015, RSCDS Book 52.7

12

(4)

PROGRAMME ITEM – Extras 18

19 FAREWELL TO BALFOUR ROAD J32 · 5/5L

Andrew Buxton: RSCDS LII 7 · Crib: SCDDB Contributed Cribs & Diagrams · Diagram: Keith Rose's Diagrams

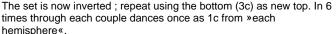
- 1-1c+2c 4H round and back
- 1c+2c set & link ; 1c+3c set & link 9_
- [2c start from top as 1c] 1c+4c+5c mirror reels3 on 17sides
- 1c set | cross down RH to 4pl [4c up] ; 1c set | cross 25down LH to 5pl [5c up]

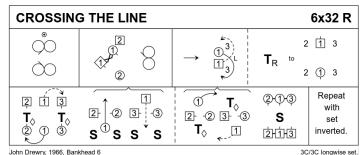
Repeat pattern until 1c are back at top but allow 5c to finish their turn [96 bars total]

20 **CROSSING THE LINE** R32 · 3/3L

John Drewry: Bankhead Book Part 6 · Crib: E-cribs · Diagram: Keith Rose's Diagrams

- 1c cross down into Mirror Reels3 on opposite sides 1with 2c+3c, 1c finish in promhold facing down between 2c in 1pl 9– 1c+2M+2W Reel3 across (Rsh to 2M) (at end 1c start
- downwards) 17-1c (promhold) dance between 3c, cross LH and cast
- up to 2pl ; turn RH and face out (see note)
- 25-2c & 3c petronella {8} while 1c casts R (1M up, 1W down) | cross between setting end couples ; cast to 2plx | set (all together) (2x,1x,3x)





hemisphere«

Note: On [24], some dancing couples choose to face in after the RH turn and then cast into the next figure.

96 J

1x

5C/5C longwise set

S \times

21 THE IRISH ROVER R32 · 3/4L

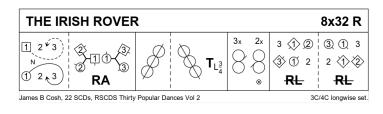
James B Cosh: Twenty Two SCD · Crib: E-cribs · Diagram: Keith Rose's Diagrams

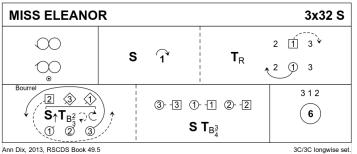
- 1c dance through 3c (2c up) and cast up ; 2c+1W & 1– 1M+3c RHA, 1c finish facing 1cnrs.
- 1c+1cnrs 1/2 Reel4, pass Lsh ; 1/2 Reel4 with 2cnrs, fast 9_ 34 LH turn in the centre
- 1W+3c (at top) & 1M+2c Reels3 across (Lsh to 1cnr 17– pos), (to 3x,1,2x)
- diagonal R&L (1M down,1W up) (2,1,3) 25–

22 **MISS ELEANOR** S32 · 3/3L

Ann Dix: RSCDS XLIX 5 · Crib: E-cribs · Diagram: Keith Rose's Diagrams

- Mirror Reels3 on the sides, 2c start out and up 1---1c set | cast off (2c up) ; turn RH and cast R (2M 9-steps down, 3W up), (to 1,2,3 on M side, 2,3,1 on W side)
- 17--3 couple Bourrel (3,1,2) Circle6 and back (3,1,2) 25--





Ann Dix, 2013, RSCDS Book 49.5